Journal of Civil Engineering (IEB), 40 (1) (2012) 61-66

Journal of _____ Civil Engineering _____ IEB

Comparative study on steel fiber reinforced cum control concrete under tension

Abhay Mahadeorao Shende¹ and Anant M. Pande²

¹Department of Civil Engineering J.L. Chaturvedi College of Engineering, Nagpur 440009, Maharashtra, India ¹Department of Civil Engineering Yeshwantrao Chavan College of Engineering, Nagpur 440020, Maharashtra, India

Received 26 June 2011

Abstract

Critical investigation for M-20, M-30and M-40 grade of concrete to study the tensile strength of steel fiber reinforced concrete (SFRC) containing fibers of 0%, 1%, 2% and 3% volume fraction of hook strain. Steel fibers of 50, 60 and 67 aspect ratio are used. A result data obtained has been analyzed and compared with a control specimen (0% fiber). A relationship between aspect ratio vs. tensile strength represented graphically. Result data clearly shows percentage increase in 28 days tensile strength for M-20, M-30and M-40 Grade of Concrete.

© 2012 Institution of Engineers, Bangladesh. All rights reserved.

Keywords: Steel fibers give tensile strength to concrete

1. Introduction

Concrete is most widely used construction material in the world. Because of its ability to get cast in any form and shape, it has almost replaced old construction materials such as brick and stone masonry. The strength and durability of concrete can be changed by making appropriate changes in its ingredients like cemetitious material, aggregate and water and by adding some special ingredients. Hence concrete is very well suited for a wide range of applications. However concrete has some deficiencies as listed below, Low tensile strength, Low post cracking capacity, Brittleness and low ductility, Limited fatigue life, not capable of accommodating large deformations, Low impact strength

The presence of micro cracks at the mortar-aggregate interface is responsible for the inherent weakness of plain concrete. The weakness can be removed by inclusion of fibers in the mix. Different types of fibers such as those used in traditional composite materials have been introduced into the concrete mixture to increase its toughness, or ability to resist crack

growth. Thus the fiber-reinforced concrete is a composite material essentially consisting of conventional concrete or mortar reinforced by fine fibers.

The fibers can be imagined as an aggregate with an extreme deviation in shape from the rounded smooth aggregate. The fibers interlock and entangle around aggregate particles and considerably reduce the workability, while the mix becomes more cohesive and less prone to segregation. The fibers are dispersed and distributed randomly in the concrete during mixing, and thus improve concrete properties in all directions. Fibers help to improve the compressive strength, tensile strength, flexural strength and eliminate temperature and shrinkage cracks. Essentially, fibers act as crack arrester restricting the development of cracks and thus transforming an inherently brittle matrix, i.e. cement concrete with its low tensile and impact resistances, into a strong composite with superior crack resistance, improved ductility and distinctive post-cracking behavior prior to failure. Hence this study explores the feasibility of steel fiber reinforcement; aim is to do parametric study on compressive strength, flexural strength study etc. with variables of grade of concrete, aspect ratio and percentage of steel.

2. Experimental Programme

2.1 Material used

62

The material used for this experimental work are cement, sand, water, steel fibers, and superplasticizer.

Cement: Ordinary Portland cement of 53 grade was used in this experimentation conforming to I.S. – 12269- 1987.

Sand: Locally available sand zone II with specific gravity 2.65, water absorption 2% and fineness modulus 2.92, conforming to I.S. – 383-1970.

Water: Potable water was used for the experimentation.

Superplasticizer: To impart additional workability a superplasticizer (Rheobuild 1100) 0.6% to 0.8% by weight of cement was used. It is based on sulphonated naphthalene polymers with following properties as per I.S. – 9103-1999.

Fibers:

Steel Fibers: In this experimentation Hook tain Steel fibers were used. The different aspect ratios adopted were 50, 60, and 67.

Aspect Ratio	Length (mm)	Diameter (mm)
50	35	0.70
60	30	0.50
67	30	0.40

2.2 *Experimental methodology*

Tensile strength test: For tensile strength test, cylinder specimens of dimension 150 mm diameter and 300 mm length were cast. The specimens were demoulded after 24 hours of casting and were transferred to curing tank where in they were allowed to cure for 28 days. These specimens were tested under compression testing machine. In each category three

cylinders were tested and their average value is reported. Tensile strength was calculated as follows as split tensile strength:

Tensile strength (MPa) = 2P / π DL, Where, P = failure load, D = diameter of cylinder, L = length of cylinder



Fig. 1. Testing of tensile strength test specimen

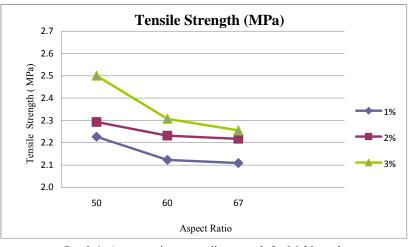
2.3 Experimental results

Following graphs give tensile strength result for M20 grade of concrete with 0%, 1%, 2% and 3% steel fibers for aspect ratio 50, 60 and 67.

3. Results and Discussion

Tensile strength: - For tensile strength test, cylinder specimens of dimension 150 mm diameter and 300 mm length were cast. Graph 1 show that for M20 grade of fiber reinforced concrete is always higher than the control concrete. It is observed that the tensile strength increasing as the volume of fiber increases. As per the result it is observed that for M20 grade of concrete with addition of 3% fiber with aspect ratio 50 give the max tensile strength. Graphs 2 indicate the result for M30 grade of concrete it is observed that for addition of 3% fiber with aspect ratio 50 give the max tensile strength. Graph 3 indicated the higher tensile strength for M40 grade of concrete with addition of 3% fiber with aspect ratio 50. About 3% to 47 % increase in tensile strength was achieved over control concrete.

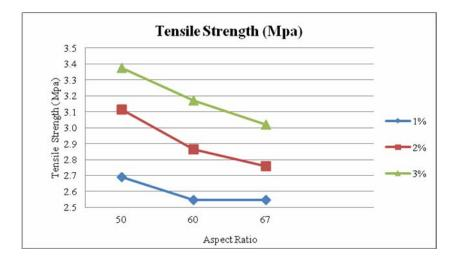
Table 1		
Tensile strength of SFRC with 0% fibers M20 grade		
Tensile strength	Average Tensile strength	
(MPa)	(MPa)	
1.56		
1.84	1.93	
	1.95	
2.41		



Graph 1. Aspect ratio vs. tensile strength for M-20 grade

Table 2 Tensile strength of SFRC with 0% fibers M30 grade

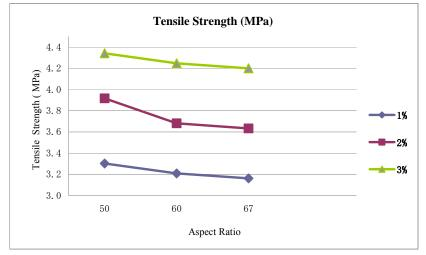
Tensile strength (MPa)	Average Tensile strength (MPa)
2.43	
2.29	2.29
2.15	



Graph 2. Aspect ratio vs. tensile strength for M-30 grade

Tensile strength (MPa)	Average Tensile strength (MPa)
2.83	
3.11 3.26	3.07

Table 3Tensile strength of SFRC with 0% fibers M40 grade



Graph 3. Aspect ratio vs. tensile strength for M-40 grade

4. Conclusions

The following conclusions are derived from the present investigation:

- 1. It is observed that tensile strength increases from 3% to 47% steel fibers are on higher side from 3% fibers as compared to that produced from 0%, 1% and 2% fibers.
- 2. It is observed that strength increases from 3 to 17% through utilization of 1% steel fibers.
- 3. It is observed that strength increases from 14 to 35% through utilization of 2% steel fibers.
- 4. It is observed that strength increases from 16 to 47% through utilization of 3% steel fibers.
- 5. It is observed that for higher percentage of Steel fiber deflection is less.

References

American Concrete Institute. "Design Considerations for Steel Fiber Reinforced Concrete", ACI 544.4R.

American Concrete Institute. "State-of-the-Art Report on Fiber Reinforced Concrete", ACI 544.

- Balaguru P and Najm H (2004). "High-performance fiber reinforced concrete mixture proportion with high fiber volume fractions" Material Journal, volume 101, issue 4, July 1, 2004 pp281-286
- Bayasi,Z and Zeng,J. (1993). "Properties of polypropylene fiber reinforced concrete""ACI Materials Journal, Novl-Dec 1993, vol 90 No 6, pp 605-610

66

- Bhikshma V, Ravande Kishor and Nitturkar Kalidas (2005)." Mechanical properties of fiber reinforced high strength concrete 'Recent advances in concrete and construction tech'6-8 Jan 2005, Chennai, pp 23-33
- BIS 383:1970 Specification for coarse and fine aggregates from natural sources for concrete (second revision).
- Damgir R.M.and Ishaque M.I.M (2003). "Effect of silica fume and steel fiber composite on strength properties of high performance concrete" proceeding of the INCONTEST 2003, Coimbatore,10-12 sept 2003,pp281-286
- Ezeldin A.S and Lowe S.R (1991). "Mechanical properties of steel fiber reinforced rapid-set materials" "ACI Materials Journal, Jul-Aug 1991, vol 88 No 4, pp 384-389.
- Ganeshan N et al, (2007). 'steel fiber reinforced high performance concrete for seismic resistant structure' Civil Engineering and construction Review, December 2007, pp 54-63
- Murthy Dakshina N R (2005). "Splitting tensile strength of high volume fly ash concretes with and without steel fibers in different grades "International conference recent advance on concrete and construction technology, Dec 7-9,2005
- Permalatha J and Govindraj V (2003). "Experimental studies on fiber reinforced concrete" "proceeding of the INCONTEST 2003, Coimbatore, 10-12 sept 2003, pp 462-468
- PitiSukontasukkul., "Tensile behaviour of high content steel and polypropylene fiber reinforced mortar", Thammasat International journal science on Tech, vol. 8, No.3, July-Sep 2003, pp 50-56
- Raghuprasad .P.S, Ravindranatha (2003). "Experimental investigation on flexural strength of slurry infiltrated fiber concrete" "proceeding of the INCONTEST 2003, Coimbatore, 10-12 sept 2003, pp 403-408
- Ramakrishnan V, Wu G.Y. and Hosalli G (1989). "Flexural behaviour and toughness of fiber reinforced" Transportation Research Record, 1989, no.1226, pp 69-77.
- Soroushian P. and Bayasi (1991). "Fiber-type effect on the performance of steel fiber reinforced concrete" ACI Materials Journal, Mar-Apr 1991, vol 88 No 2, pp 129-134.
- Tensing D,Jeminah and Jaygopal L S (2003). "Permeability studies on steel fiber reinforced concrete and influence of fly ash" National seminar on advance in construction materials,14-15 feb 2003.